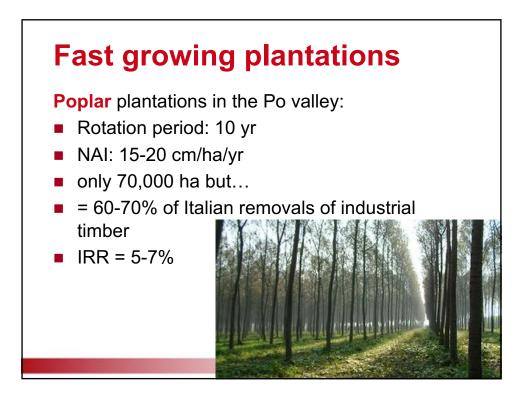
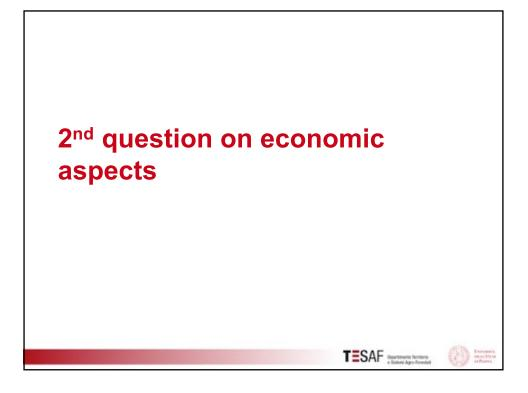
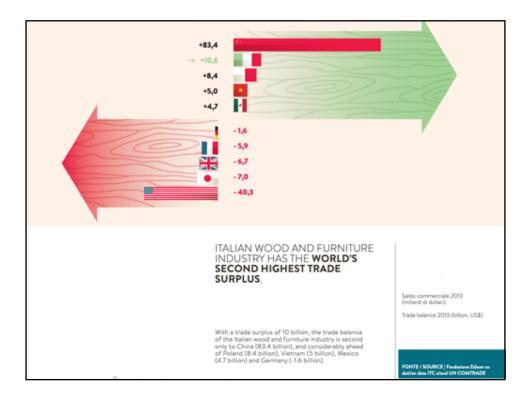


Forest cover Annual fellings/NAI	France 32% 47%	Germany 33% <mark>80%</mark>	UK 13% 51%	Italy 38% 39%	EU 33% <mark>66%</mark>
Source: Forest Europe. State of Eur.	Forests 2015				
Annual fell (60% fuel)	•	7 М сі	ubic me	etres	
NAI = 25-30	Million c	ubic m	etres		
Annual felli (after Cyp	•				ope
			TESAF	Doartimento Tentano e Tistemi Agro-Fondali	Decision marking inform




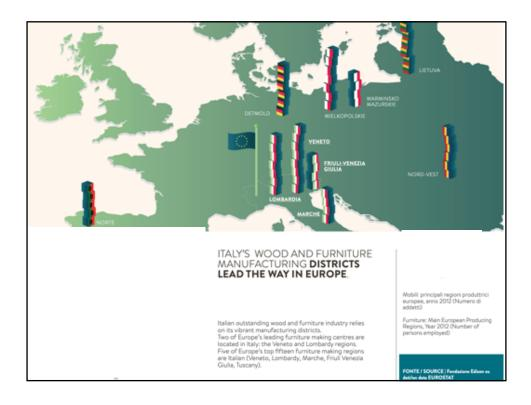




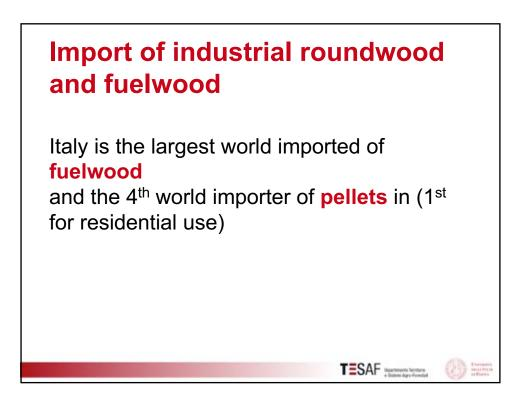


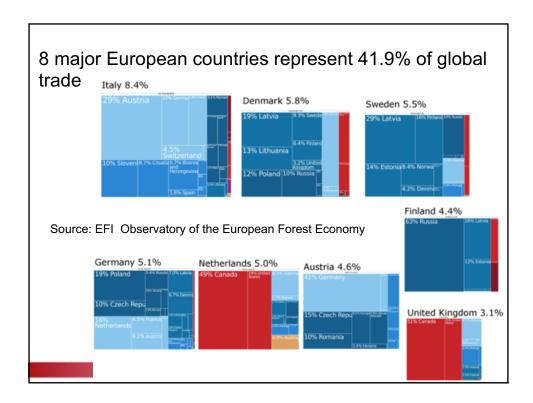






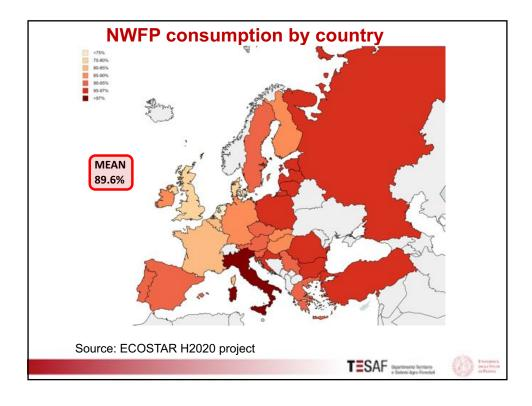


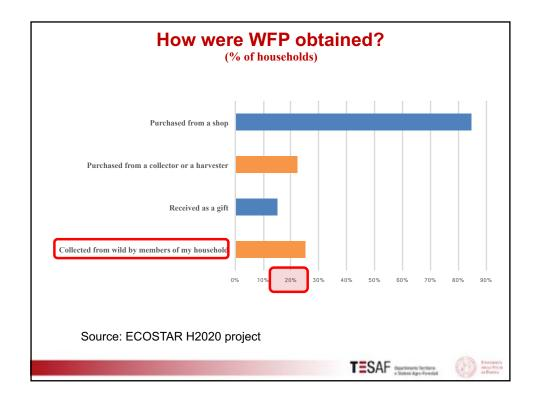






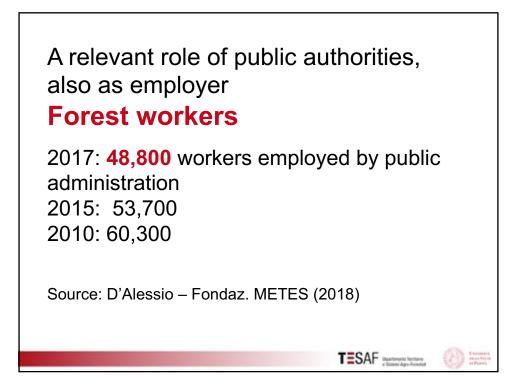







Collected from wild by members of my household	25.33%	PERCENT	AGE OF HH	<u>THAT PICK NW</u>	<u>FPs</u>
Received as a gift	15.08%	•		•	
Purchased from a collector or a harvester	21.78%	Latvia Czech Republic Slovenia	67.88% 58.56% 53.58%	France Romania Turkey	25.21 24.17 21.85
Purchased from a shop	81.50%	Estonia	52.96%	Spain	18.32
Other	4.07%	Slovakia Finland Lithuania Poland	52.47% 49.87% 49.58% 43.90%	Italy Serbia Denmark Greece	17.35 16.71 14.92 13.41
		Russia Bulgaria Austria Sweden Croatia	40.00% 37.50% 36.65% 34.07% 32.43%	Ireland Portugal Hungary United Kingdom Belgium	11.01 9.98 9.79 8.25 7.57
Source: ECOSTAR	H2020 pro	Germany	29.67%	Netherlands	4.33







Forest cover	France 32%	Germany 33%		Italy 38%	UE 33%
Removal/NAI Forest of National Parks and protected areas	47% 17%	80% 21%	51% 4%	39% 27%	66% 21%
Source: Forest Europe. State of Eur. Forests 2015	5				
			TESAF	Doartmeno feritorio e Sidens Ago-Fondal	Evolution for the second secon



Se Se	arch							
2017 Rank	Country	2017 Score	2016 Score	2015 Score	2014 Score	2013 Score	2012 Score	Region
2	Czech Republic	57	55	56	51	48	49	Asia
2	Dominica	57	59	N/A	58	58	58	Americas
2	Spain	57	58	58	60	59	65	Europe and Central Asia
	Georgia	56	57	52	52	49	52	Europe and Central Asia
6	Malta	56	55	60	55	56	57	Europe and Central Asia
48	Cape Verde	55	59	55	57	58	60	Sub Saharan Africa
48	Rwanda	55	54	¢4 💙	-40	6.8	6.5	Sub Cabaran Africa
48	Saint Lucia	55	60					_
51	Korea, South	54	53		-111	S. 7		
52	Grenada	52	56		- N.		r *	
53	Namibia	51	52	N				1 1 A A
54	Italy	50	47	·		at-		· San
Sc	ource: Trasp	arency l	nterna	ationa	I	140 A		





Italy: country of contrasts and contradictions, where you find the best and the worst, also in the forestry sector.

It's very difficult to grasp a true idea of the country

This is why is very useful for us to have an independent and rigorous system of external evaluation

Thanks to be here. Enjoy your staying, stay in contact!



Giuseppe Arcimboldo, 1526-1593